





## **APP CONNECTORS**



Anderson Power Products (APP), is an international leader in high power interconnect solutions. In 1877, Anderson began as a small company in Boston, MA making innovative trolley and railway power designs. Today as a subsidiary of IDEAL® Industries APP connectors are used around the world across many markets including: Telecom & IT Equipment, Motive Power, and Alternative Energy. APP offers a range of connectors to meet power, signal, & ground needs in protected or environmentally exposed applications.







## SBE series

SBE connectors build on the capability of the SB connectors that handle two primary power contacts with the capacity to have up to 8 auxiliary power / signal contacts. The centers of the connector housing's feature a location for either: two PP15-45 housings and contacts, an innovative 1x4 auxiliary accessory, or two PPMX housings that can accommodate up to 8 aux contacts. In addition, the housings meet IEC 60950 & IEC60529 touch safe requirements.

Sequencing within auxiliary positions is possible using the 4 pin lengths available in the 1x4 auxiliary accessory however the auxiliary contacts mate last / un-mate first in relationship to the power contacts. The SBE connector housings are molded from a chemical resistant PBT/PC blend resin allowing them to meet EN1175-1 requirement and are tested to EN1175-1 standards.



**SBE80** 



**SBE160** 



**SBE320** 







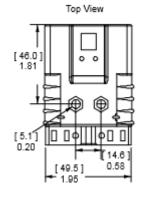


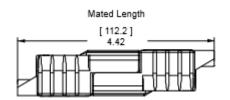


Connectors = Housing + wire contacts (set)				
Color	6 AWG	4 AWG		
Yellow	SBE80YEL16MM	SBE80YEL25MM		
Orange	SBE80ORN16MM	SBE80ORN25MM		
Red	SBE80RED16MM	SBE80RED25MM		
Gray	SBE80GRA16MM	SBE80GRA25MM		



	Standard housings				
Color	Color Ordering code Description				
Yellow	SBE80YEL-BK	Housing SBE 80 – Yellow			
Orange	SBE80ORN-BK	Housing SBE 80 – Orange			
Red	SBE80RED-BK	Housing SBE 80 – Red			
Gray	SBE80GRA-BK	Housing SBE 80 – Gray			











Silver plated wire contacts					
Section Ordering code Description					
AWG 6	1339G1-BK	Main Contact SBE 80 – 6 AWG (16 mm²)			
AWG 4	AWG 4 1339G4-BK Main Contact SBE 80 – 4 AWG (25 mm²)				

Accessories					
Picture	Ordering code	Description			
	5912-BK	Reducing Bushing APP 6 AWG - 8 AWG			
	5910-BK	Reducing Bushing APP 6 AWG - 12-10 AWG			
	5913-BK	Reducing Bushing APP 6 AWG - 16-14 AWG			
Handle	SBE80HDLRED	Handle SBE 80 – Red			
Cable Clamp	SBE80CLPYEL	Cable Clamp SBE80 – Yellow			
	SBE80CLPORN	Cable Clamp SBE80 – Orange			
	SBE80CLPRED	Cable Clamp SBE80 – Red			
	SBE80CLPWHT	Cable Clamp SBE80 – White			
	6344	Powerpole Auxiliary Kit 16 to 12 AWG Contact			
(8.4) Socket	° 441G3	1x4 Auxiliary Kit 12 AWG			
[10.9]	441G1	1x4 Auxiliary Kit 16 to 14 AWG			
[3.8]	441G2	1x4 Auxiliary Kit 20 to 16 AWG			
		* Auxiliary Kits include (1) Auxiliary Housing, (2) Standard Length Pin Contacts, (2) Socket Contacts, (2) Retaining Pins and (1) Retaining Clip.			
	444G1	Aux. Holder Housing - SBE/SBX 1x4			
		Socket Contacts for 1x4 Auxiliary Connector			
[19.6]	PM16S12S32	PowerMod Socket 12 AWG (2,5 mm²)			
[2.6	PM16S1416S32	PowerMod Socket 16-14 AWG (1,0-1,5 mm²)			
Clip Socket 0.10	PM16S1620S32	PowerMod Socket 20-16 AWG (0,75-1,0 mm²)			
	PM16S2024S32	PowerMod Socket 24-20 AWG (0,50-0,75 mm²)			







	1	
		Pin Contacts for 1x4 Auxiliary Connector
	PM16P12S30	PowerMod Pin12 AWG, Standard Length 7.7 mm
	PM16P1416S30	PowerMod Pin 16-14 AWG, Standard Length 7.7mm
	PM16P1620S30	PowerMod Pin 20-16 AWG, Standard Length 7.7mm
	PM16P2024S30	PowerMod Pin 24-20 AWG, Standard Length 7.7mm
Retention Clip [1.60] / Ø 0.06	PM16P12A30	PowerMod Pin 12 AWG, Pre-Mate 9.3 mm
	PM16P1416A30	PowerMod Pin 16-14 AWG, Pre-Mate 9.3mm
- L1 -	PM16P1620A30	PowerMod Pin 20-16 AWG, Pre-Mate 9.3mm
	PM16P2024A30	PowerMod Pin 24-20 AWG, Pre-Mate 9.3mm
	PM16P12C30	PowerMod Pin 12 AWG, Post-Mate 6,6mm
	PM16P1416C30	PowerMod Pin 16-14 AWG, Post-Mate 6,6mm
	PM16P1620C30	PowerMod Pin 20-16 AWG, Post-Mate 6,6mm
	PM16P2024C30	PowerMod Pin 24-20 AWG, Post-Mate 6,6mm
480363 482708 480203	4850G6	PPMX Auxiliary Kit 24 to 20 AWG  The PPMX auxiliary connector allows up to 8 auxiliary circuits to be used in the SBE®, SBO®, & SBX® housings. There are 4 auxiliary circuits per PPMX connector and two PPMX housings fit into the auxiliary port in the main connector housing
TOOCAEL EUGEBOILS		addinary port in the main connector mousing
4802G3 4803G3	4803G3-BK 4802G3-BK	Pin Contact for PPMX – 24 to 20 AWG Socket Contact for PPMX – 24 to 20 AWG
B	110G9-BK	Retaining Pin for SBE 80
	6396G1	Air Adapter SBE 80/160/320 – Black





Independent technical advice





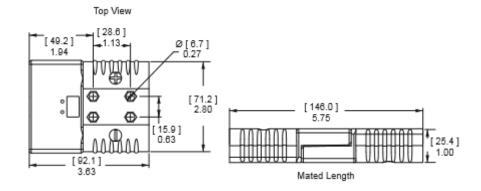




Connectors = Housing + wire contacts (set)				
Color	1/0 AWG	2 AWG		
Yellow	E6377G1	E6377G2		
Orange	E6376G1	E6376G2		
Red	E6379G1	E6379G2		
Gray	E6374G1	E6374G2		
Blue	E6375G1	E6375G2		
Green	E6391G1	E6391G2		
Black	E6389G1	E6389G2		



	Standard housings				
Color	Color Ordering code Description				
Yellow	E6383G1	Housing SBE 160 – Yellow			
Orange	E6382G1	Housing SBE 160 – Orange			
Red	E6385G1	Housing SBE 160 – Red			
Gray	E6380G1	Housing SBE 160 – Gray			
Blue	E6381G1	Housing SBE 160 – Blue			
Green	E6390G1	Housing SBE 160 – Green			
Black	E6392G1	Housing SBE 160 – Black			









Silver plated wire contacts				
Section Ordering code Description				
2 AWG	6384G2-BK	Main Contact SBE 160/SBX 175 – 2 AWG (35 mm²)		
1/0 AWG	6384G1-BK	Main Contact SBE 160/SBX 175 – 1/0 AWG (50 mm²)		

	Accessories					
Picture	Ordering code	Description				
	5687-BK 5690-BK 5693-BK 5663-BK 5648-BK	Reducing Bushing APP 1/0 AWG – 1 AWG Reducing Bushing APP 1/0 AWG – 2 AWG Reducing Bushing APP 1/0 AWG – 4 AWG Reducing Bushing APP 1/0 AWG – 6 AWG Reducing Bushing APP 1/0 AWG – 10-8 AWG				
	995G1-GRAY 995G3-RED	Handle SBE 160/SBX 175 – Gray Handle SBE 160/SBX 175 – Red				
	945G2	Cable Clamp, self-attaching for discrete conductor – 0.62"-0.22"				
	6344	Powerpole Auxiliary Kit 16 to 12 AWG Contact				
10.9   Socket   Locations   10.9   16.2   16	441G3 441G1 441G2	1x4 Auxiliary Kit 12 AWG 1x4 Auxiliary Kit 16 to 14 AWG 1x4 Auxiliary Kit 20 to 16 AWG * Auxiliary Kits include (1) Auxiliary Housing, (2) Standard Length Pin Contacts, (2) Socket Contacts, (2) Retaining Pins and (1) Retaining Clip.				
	444G1	Aux. Holder Housing – SBE/SBX 1x4				







Independent technical advice

		Socket Contacts for 1x4 Auxiliary Connector
[19.6]	PM16S12S32	PowerMod Socket 12 AWG (2,5 mm²)
The state of the s	PM16S1416S32	PowerMod Socket 16-14 AWG (1,0-1,5 mm²)
Retention Socket [2.6]	PM16S1620S32	PowerMod Socket 20-16 AWG (0,75-1,0 mm²)
·	PM16S2024S32	PowerMod Socket 24-20 AWG (0,50-0,75 mm²)
		Pin Contacts for 1x4 Auxiliary Connector
	PM16P12S30	PowerMod Pin12 AWG, Standard Length 7.7 mm
	PM16P1416S30	PowerMod Pin 16-14 AWG, Standard Length 7.7mm
	PM16P1620S30	PowerMod Pin 20-16 AWG, Standard Length 7.7mm
	PM16P2024S30	PowerMod Pin 24-20 AWG, Standard Length 7.7mm
Retention Clip [1.60]	PM16P12A30	PowerMod Pin 12 AWG, Pre-Mate 9.3 mm
Para de la constante de la con	PM16P1416A30	PowerMod Pin 16-14 AWG, Pre-Mate 9.3mm
- L1 -	PM16P1620A30	PowerMod Pin 20-16 AWG, Pre-Mate 9.3mm
	PM16P2024A30	PowerMod Pin 24-20 AWG, Pre-Mate 9.3mm
	PM16P12C30	PowerMod Pin 12 AWG, Post-Mate 6,6mm
	PM16P1416C30	PowerMod Pin 16-14 AWG, Post-Mate 6,6mm
	PM16P1620C30	PowerMod Pin 20-16 AWG, Post-Mate 6,6mm
	PM16P2024C30	PowerMod Pin 24-20 AWG, Post-Mate 6,6mm
	11011012024030	Towerwood Fill 24 20 Awd, Fost Mate 6,011111
B	110C0 PV	Potaining Din for SDE 160/SDV 17E
₩ <sub>A</sub>	110G9-BK	Retaining Pin for SBE 160/SBX 175
	2-8675P2	Retaining Clip for SBE 160/SBX 175
U		
4803G3		DDNAY Assisting Wit 24 to 20 ANAC
1	4850G6	PPMX Auxiliary Kit 24 to 20 AWG
480263		The PPMX auxiliary connector allows up to 8 auxiliary circuits to be used in the SBE®, SBO®, & SBX®
VSocket Locations		housings. There are 4 auxiliary circuits per PPMX connector and two PPMX housings fit into the auxiliary port in the main connector housing
4802G3 4803G3	4803G3-BK	Pin Contact for PPMX – 24 to 20 AWG
	4802G3-BK	Socket Contact for PPMX – 24 to 20 AWG
	6396G1	Air Adapter SBE 80/160/320 – Black
AIKO		
	00262	Manual Release SBE 160/SBX 175 with hardware kit –
	993G2	Battery
		Manual Release SBE 160/SBX 175 with hardware kit –
	994G2	Charger/Truck







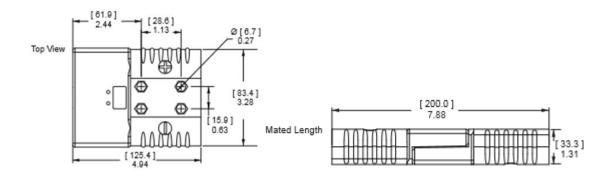




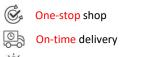
	Connectors = Housing + wire contacts (set)							
Color	300/350MCM	4/0 AWG	95 mm²	3/0 AWG	70 mm²	2/0 AWG	50 mm <sup>2</sup>	35 mm²
Yellow	E6364G11	E6364G3	E6364G9	E6364G2	E6364G8	E6364G1	E6364G7	E6364G6
Orange	E6369G11	E6369G3	E6369G9	E6369G2	E6369G8	E6369G1	E6369G7	E6369G6
Red	E6347G11	E6347G3	E6347G9	E6347G2	E6347G8	E6347G1	E6347G7	E6347G6
Gray	E6345G11	E6345G3	E6345G9	E6345G2	E6345G8	E6345G1	E6345G7	E6345G6
Blue	E6346G11	E6346G3	E6346G9	E6346G2	E6346G8	E6346G1	E6346G7	E6346G6
Green	E6348G11	E6348G3	E6348G9	E6348G2	E6348G8	E6348G1	E6348G7	E6348G6
Black	E6363G11	E6363G3	E6363G9	E6363G2	E6363G8	E6363G1	E6363G7	E6363G6
Brown	E6334G11	E6334G3	E6334G9	E6334G2	E6334G8	E6334G1	E6334G7	E6334G6
Purple	E6365G11	E6365G3	E6365G9	E6365G2	E6365G8	E6365G1	E6365G7	E6365G6



	Standard housings				
Color	Ordering code Description				
Yellow	E6362-BK	Housing SBE320 – Yellow			
Orange	E6339-BK	Housing SBE320 – Orange			
Red	E6352-BK	Housing SBE320 – Red			
Gray	E6350-BK	Housing SBE320 – Gray			
Blue	E6351-BK	Housing SBE320 – Blue			
Green	E6353-BK	Housing SBE320 – Green			
Black	E6361-BK	Housing SBE320 – Black			
Brown	E6336-BK	Housing SBE320 – Brown			
Purple	E6349-BK	Housing SBE320 – Purple			









Silver plated wire contacts				
Section	Ordering code	Description		
2 AWG	6394-BK	Main Contact SBE320 / SBX350 – 2 AWG (35 mm²)		
50 mm <sup>2</sup>	1341G1-BK	Main Contact SBE320 / SBX350 – 50 mm <sup>2</sup> "Standard"		
70 mm²	1341G2-BK	Main Contact SBE320 / SBX350 – 70 mm <sup>2</sup> "Standard"		
2/0 AWG	6354-BK	Main Contact SBE320 / SBX350 – 2/0 AWG (70 mm²)		
95 mm²	1341G3	Main Contact SBE320 / SBX350 – 95 mm² "Standard"		
3/0 AWG	6355-BK	Main Contact SBE320 / SBX350 – 3/0 AWG (95 mm²)		
4/0 AWG	6356-BK	Main Contact SBE320 / SBX350 – 4/0 AWG (120 mm²)		
300/350 MCM	6358-BK	Main Contact SBE320 / SBX350 – 300/350 MCM (150 mm²)		

Accessories				
Picture	Ordering code	Description		
	5918-BK	Reducing Bushing APP 2/0 AWG - 1/0 AWG		
	5687-BK	Reducing Bushing APP 1/0 AWG - 1 AWG		
	5690-BK	Reducing Bushing APP 1/0 AWG - 2 AWG		
6	5693-BK	Reducing Bushing APP 1/0 AWG - 4 AWG		
	5663-BK	Reducing Bushing APP 1/0 AWG - 6 AWG		
	5648-BK	Reducing Bushing APP 1/0 AWG - 10-8 AWG		
	5920-BK	Reducing Bushing APP 2 AWG - 6 AWG		
	995G2-GRAY	Handle SBE 320/SBX 350 – Gray		
	995G4-RED	Handle SBE 320/SBX 350 – Red		
	911G2	Cable Clamp, self-attaching for discrete conductor – 0.85"-0.67"		
	6305G1	Powerpole Auxiliary Kit 16 to 12 AWG Contact		
	6310G1	Powerpole Auxiliary Kit 20 to 16 AWG Contact		
	440G3	1x4 Auxiliary Kit 12 AWG		
Socket Locations	440G1	1x4 Auxiliary Kit 16 to 14 AWG		
(1.3) (1.3) (1.5)	440G2	1x4 Auxiliary Kit 20 to 16 AWG  * Auxiliary Kits include (1) Auxiliary Housing, (2) Standard Length Pin Contacts, (2) Socket Contacts, (2) Retaining Pins and (1) Retaining Clip.		
	444G1	Aux. Holder Housing – SBE/SBX 1x4		







[19.5]  ID  ID  ID  ID  ID  ID  ID  ID  ID  I	PM16S12S32 PM16S1416S32 PM16S1620S32 PM16S2024S32	Socket Contacts for 1x4 Auxiliary Connector  PowerMod Socket 12 AWG (2,5 mm²)  PowerMod Socket 16-14 AWG (1,0-1,5 mm²)  PowerMod Socket 20-16 AWG (0,75-1,0 mm²)  PowerMod Socket 24-20 AWG (0,50-0,75 mm²)
Retention Clip [1.60]	PM16P12S30 PM16P1416S30 PM16P1620S30 PM16P2024S30 PM16P12A30 PM16P1416A30 PM16P1620A30 PM16P2024A30 PM16P12C30 PM16P1416C30 PM16P1416C30 PM16P1620C30 PM16P2024C30	Pin Contacts for 1x4 Auxiliary Connector PowerMod Pin12 AWG, Standard Length 7.7 mm PowerMod Pin 16-14 AWG, Standard Length 7.7mm PowerMod Pin 20-16 AWG, Standard Length 7.7mm PowerMod Pin 24-20 AWG, Standard Length 7.7mm PowerMod Pin 12 AWG, Pre-Mate 9.3 mm PowerMod Pin 16-14 AWG, Pre-Mate 9.3mm PowerMod Pin 20-16 AWG, Pre-Mate 9.3mm PowerMod Pin 24-20 AWG, Pre-Mate 9.3mm PowerMod Pin 12 AWG, Post-Mate 6,6mm PowerMod Pin 16-14 AWG, Post-Mate 6,6mm PowerMod Pin 20-16 AWG, Post-Mate 6,6mm PowerMod Pin 20-16 AWG, Post-Mate 6,6mm PowerMod Pin 20-16 AWG, Post-Mate 6,6mm
	110G59-BK 2-8675P1	Retaining Pin for SBE 320/SBX 350 Retaining Clip for SBE 320/SBX 350
460303 410700 410700 410003 410003	4850G6	PPMX Auxiliary Kit 24 to 20 AWG  The PPMX auxiliary connector allows up to 8 auxiliary circuits to be used in the SBE®, SBO®, & SBX® housings. There are 4 auxiliary circuits per PPMX connector and two PPMX housings fit into the auxiliary port in the main connector housing
4802G3 4803G3 4803G3	4803G3-BK 4802G3-BK	Pin Contact for PPMX – 24 to 20 AWG Socket Contact for PPMX – 24 to 20 AWG
	6396G1	Air Adapter SBE 80/160/320 – Black
	993G1	Manual Release SBE 320/SBX 350 with hardware kit – Battery
	994G1	Manual Release SBE 320/SBX 350 with hardware kit – Charger/Truck